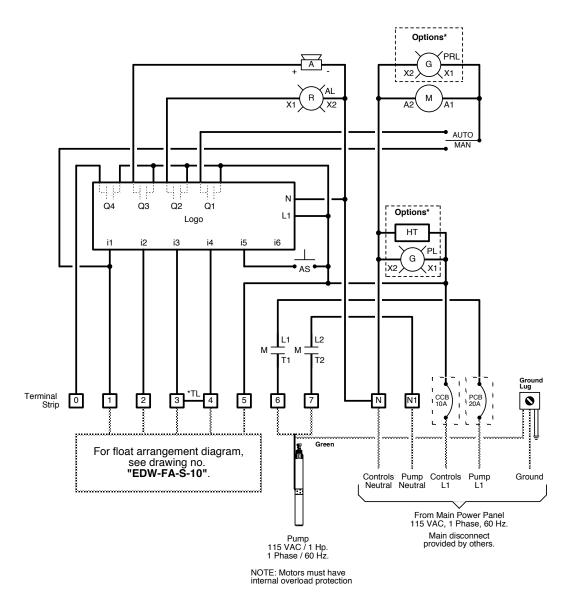
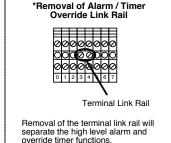

Control Panel Wiring Diagram Model MVP-S1 PT RO



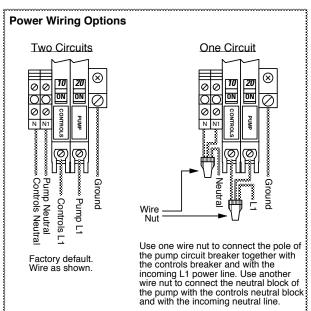








For MVP-S operation description, see drawing no. "EIN-CP-OP-5".



EDW-WD-S-93 Rev. 6.0 © 05/01/07